





# Visual Pressure Indicator

### **Features**

- Simple single-room pressure indication for all pressurized spaces
- · Sleek and attractive single wall plate
- · Multiple installation options
- · Simple to install in minutes
- · Visual alarm via red/green light ring
- · Configurable audible alarm
- Offset light pipe that can be seen at an angle or down a hallway
- Digital display can be always-on or momentary
- Is easy, using just 3 buttons
- Analog configuration output provides pressure reading to BMS system
- Works with Setra FLEX to serve rooms with multiple doors

# Accurate measuring & display

Setra Lite provides a simple, cost-effective, and accurate way to measure and display room differential pressure for spaces that currently require manual verification. For local staff managing an area, Setra Lite has a light ring that is green or red and an optional audible alarm providing clear indication of room conditions. For facilities using Setra Lite means the frequency of preventative maintenance walk-by inspections can be reduced because Setra Lite is monitoring the space.

### Setra Lite features

Setra Lite has many features found only in larger, more complex room pressure monitors, including: a bright light ring that can be seen at an angle or down a hallway, a digital display of the pressure value that is always-on or momentary, an alarm delay for door entry, and POS or NEG room mode. The Setra Lite sensor has Setra's accuracy and reliability you know you can trust.

# Simple installation

Setra Lite is about the size of a standard light switch, and just as a simple to install. It fits in a single-gang US electrical box, international 86-box or international round back-box, and is powered by 24 VAC or 24 VDC. The reference side pressure pickup is integral with the Lite faceplate. An analog output provides the building management system with the pressure signal for any additional trending or alarming needed.

The Setra Lite also integrates seamlessly with the Setra FLEX environmental monitor. Mount Setra Lite at additional doors that enter the space, and use an on-screen badge to display its value.

# **Applications**

- · Sterile processing & storage
- USP 797 compliance
- Endoscopy
- Bronchoscopy
- Laundry
- · Protective patient rooms
- Isolation rooms (All)
- · Emergency ICU tents
- · Recently Reconfigured spaces
- Critical & Non-critical ASHRAE-170 spaces
- Replacement of ball/tube through the wall pressure indicators











Pressure indication



Simple green status



Red indicates alarm



# Specifications

| _   |       |      |      |      |      |
|-----|-------|------|------|------|------|
| Ph۱ | /sica | ıl C | lesc | ribi | tion |

| i nysicai acscription        |  |
|------------------------------|--|
| Dimensions                   | See table on next page   |
| Mounting                     | See table on next page   |
| Position                     | See table on next page   |
| Case                         | Fire-retardant plastic UL94 V-0  |
| Weight                       | 8 oz (0.5 lbs)   |
| Display                      | Color: RGB, 65K; Resolution: 128x160, backlight: LED   |
| Alarm indication             | Visual: Red illuminated LED light ring, 11mm standoff<br>from faceplate, viewable at 90° angle from side |
| Audible                      | 2 secs on 1 sec off, audible from up to 150ft (30m)  |
| Performance                  |  |
| Accuracy <sup>1</sup>        | ±0.5% FS   |
| Non-linearity (BFSL)         | ±0.44% FS  |
| Hysteresis                   | ±0.10% FS  |
| Non-repeatability            | 0.05% FS   |
| Span Tolerance               | ±1% Rdg  |
| Thermal effects <sup>2</sup> |  |
| Zero shift %FS/°F (°C)       | ±0.033 (±0.06)   |
| Span shift %FS/°F (°C)       | ±0.033 (±0.06)   |
| Long-term stability          | ±0.5% FS per year  |
| Overpressure                 | ±1 PSI (15" WC for <0.10" WC FS)   |
| Pressure media               | Air or non-conductive, non-explosive gases   |
| Pressure fittings            | Pressure port for 1/8 in X 1/4 in tubing   |
| Environmental data           |  |
| Operating temp °E (°C)       | 22 to 120 (0 to 50)  |

| Operating temp. °F (°C)        | 32 to 120 (0 to 50)          |
|--------------------------------|------------------------------|
| Storage temp. °F (°C)          | -20 to 160 (-30 to 70)       |
| Operating humidity             | 5 to 95% RH (non-condensing) |
| Ingress protection (IP) rating | IP54                         |

<sup>&</sup>lt;sup>1</sup> RSS of non-linearity, non-repeatability, and hysteresis

### **Display**

| Light ring    | Green, red, yellow, or off |  |
|---------------|----------------------------|--|
| Numeric value | 4 digits                   |  |

| Features                 |  |
|--------------------------|--|
| Re-zero                  | Single press-and-hold to re-zero sensor  |
| Alarm thresholds         | Set numeric threshold in "WC or Pa   |
| Door delay               | Set door alarm delay for 0-999 seconds   |
| POS or NEG indicator     | Set display to show POS, NEG, or off   |
| Display on/off           | Set display to always-on, or momentary press to<br>show pressure value   |
| Significant digits       | 1, 2, or 3 after decimal point, POS or NEG   |
| Light ring               | Set LED ring to<br>1). Steady green, steady red if alarm<br>2). Green OFF, and steady red if alarm<br>3). Always of                                  |
| Units                    | Set units on the display to show "WC or Pa   |
| Selectable room location | Set location of the Lite on the display. Use Inside<br>Room if Lite is in the measured space, and<br>Outside Room if Lite is in the reference space. |

#### **Electrical**

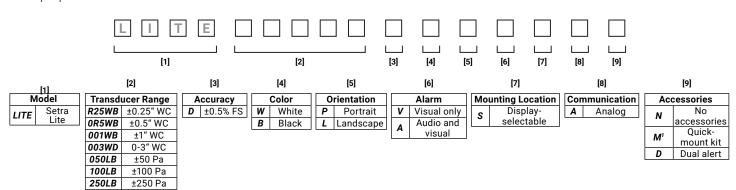
|                            | 24 VAC (±10%)                               |
|----------------------------|---|
| Power                      | 24 VDC (18-32)                              |
|                            | 50-60 Hz                                    |
| Power draw                 | 2W max, 1W typical                          |
| Analog output <sup>3</sup> | Set for 0-5V, 0-10V, or 4-20mA signal       |
| Wire                       | Stranded unshielded twisted-pair, 18-24 AWG |
| Terminals                  | Removable terminal block                    |

### Regulatory compliance

CE, RoHS, CSA, UKCA

# Ordering information

Example part number: LITE-R25WB-D-W-L-V-S-A-N



<sup>&</sup>lt;sup>1</sup>Quick-Mount kit only available with portrait orientation

750LD

0-750 Pa

 $<sup>^2</sup>$  Units calibrated at nominal 70°F maximum thermal error computed from this datum

<sup>&</sup>lt;sup>3</sup>Zero tolerance negated by zero push button

To order Quick-mount Kit without the base Lite, use part number 229451.

To order Dual Alert Kit without the base Lite, use part number 380302.



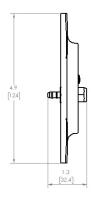
# Setra Lite configurations

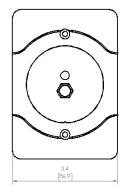
|                                 | Monitor Only  | Dual Alert  | Quick-Mount Kit   |
|---------------------------------|---|---|---|
| Use case                        | Simple permanent monitoring of airflow  | Simple permanent monitoring of air flow where status is desired in both spaces                          | Simple temporary monitoring of airflow  |
|                                 | • Flush mount install with 2" holesaw or in std single gang box   | Flush mount install with 2" holesaw or in (2) std single gang boxes                                     | <ul><li>Quick-mount on a simple hook or screw</li><li>Apply 24 VAC/VDC via wiring or portable</li></ul> |
| Set up                          | <ul> <li>Install 24 VAC/VDC wiring</li> </ul>   | OR  | power supply  |
|                                 |   | Flush mount install where previous thru wall monitor  |   |
|                                 |   | <ul> <li>Apply 24 VAC/VDC wiring</li> </ul>   |   |
| Kit includes                    | Setra Lite Base Unit -<br>Specified by customer   | Setra Lite Base Unit -<br>Specified by customer   | Setra Lite Base Unit -<br>Specified by customer   |
|                                 | <ul> <li>Pressure Pickup Port (Setra RPS)</li> </ul>  | <ul> <li>LED alarm indicator with 30" cable</li> </ul>  | <ul> <li>Pressure Pickup Port (Setra RPS)</li> </ul>  |
|                                 | <ul> <li>Mounting Hardware</li> </ul>   | Pressure Pickup Port (Matching Dual Alert   | Battery Pack  |
|                                 | Elbow Connectors  | Variant)  | <ul> <li>AC Adapter with 6-foot cord</li> </ul>   |
|                                 | • 250 ohm resistor (If wiring inputs for 4-20   | • 30" of rubber connecting tubing   | <ul> <li>Mounting bracket</li> </ul>  |
|                                 | mA current loops)   | Mounting Hardware     Elbow Connectors  |   |
|                                 |   |   |   |
|                                 |   | <ul> <li>250 ohm resistor (If wiring inputs for 4-20<br/>mA current loops)</li> </ul>                   |   |
| Mounting                        | <ul> <li>Single-gang US electrical box, China 86 box,<br/>European back box, or equivalent interior<br/>dimensions</li> </ul> | Single-gang US electrical box, China 86 box,<br>European back box, or equivalent interior<br>dimensions | Temporary mounting plate with single clearance hole   |
|                                 | Direct to wall  | Direct to wall  |   |
| Mounting position / orientation | Can be mounted vertical or horizontal, re-zero after installation   | Can be mounted vertical or horizontal, re-zero after installation                                       | Mount vertically  |
| Dimensions                      | 3.55" W x 5.00" H x 2.01" D<br>(90 mm x 127 mm x 51 mm)   | 3.55" W x 5.00" H x 2.01" D<br>(90 mm x 127 mm x 51 mm)   | 4.00" W x 7.50" H x 3.10" D<br>(102 mm x 191 mm x 78 mm)  |
| Weight                          | 8 oz (0.5 lbs)  | 7 oz (0.4 lbs)  | 24 oz (1.5 lbs)   |
|                                 |   |   |   |

## **Dimensions**

### **Setra Lite Base Unit**

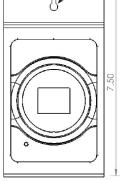
### **Dual Alert - Room Pressure Pick Up Port**

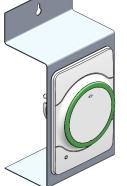












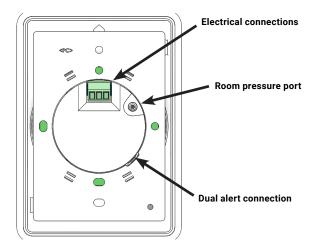
**Quick-Mount Kit** 

<sup>\*</sup> For details of the standard room pressure pickup port see Setra RPS documentation



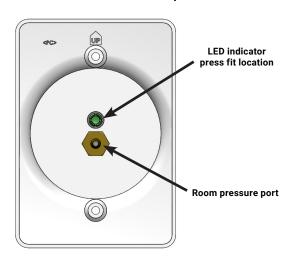
# Wiring tubing connections

#### **Setra Lite Base Unit**



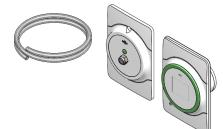
**REAR VIEW OF WIRING / PRESSURE PORT** 

### **Dual Alert - Room Pressure Pick Up Port**



## Kit contents - What's in the Box







### **Monitor Only**

- Setra Lite Base Unit specified by customer
- Pressure Pickup Port (Setra RPS)

### **Dual Alert**

- Setra Lite Base Unit specified by customer
- $\bullet$  LED alarm indicator with 30" cable
- Pressure Pickup Port (Matching Dual Alert Variant)
- 30" of rubber connecting tubing

### **Quick-Mount Kit**

- Setra Lite Base Unit specified by customer
- Single gang pressure pickup
- Battery Pack
- AC Adapter with 6-foot cord
- · Mounting bracket

